Some consideration on AOV observations

Fengchun Shu

Shanghai Astronomical Observatory

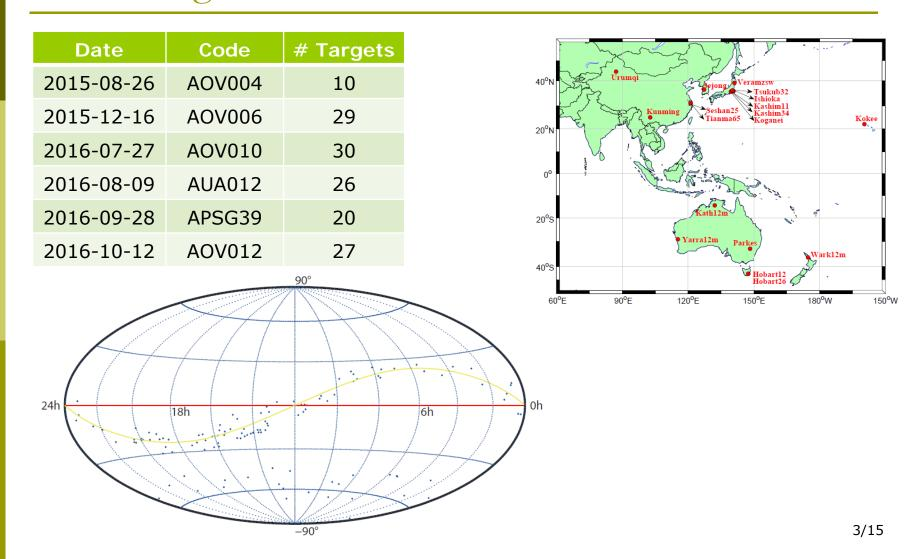
Many thanks

Kb/Ho/Ww/Sv observations of the Chang'e 3 lander

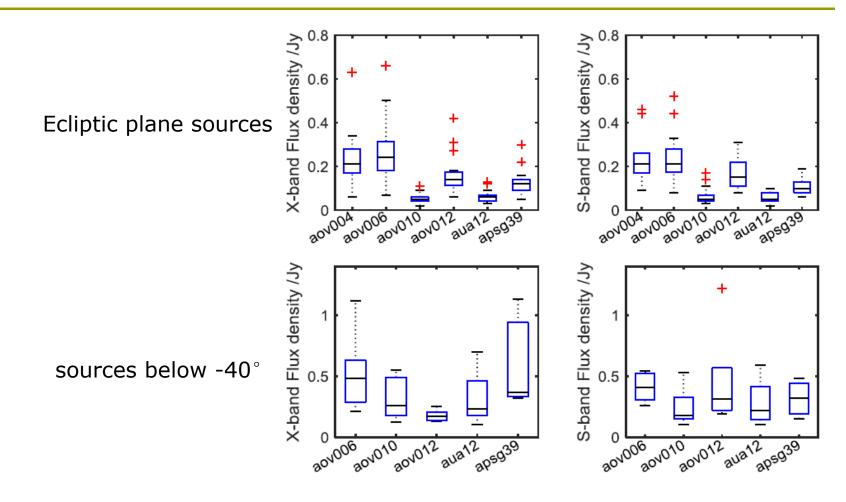
Yg/Ke participated in two Chinese geodetic sessions

Kb/Ho/Sv supported the ecliptic sources survey

Observing new sources with the AOV



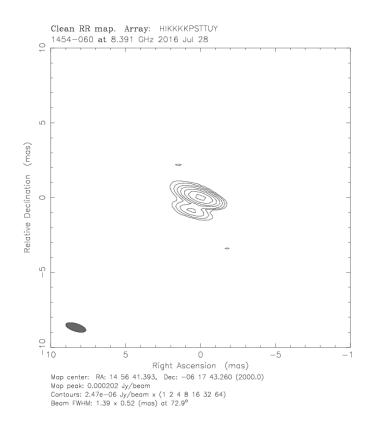
Averaged correlated flux densities

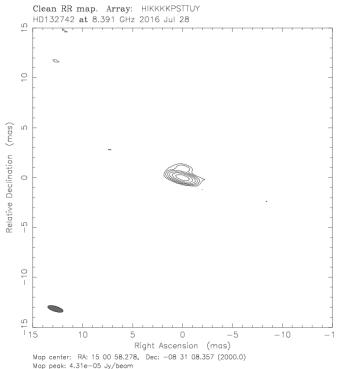


Preliminary results

- 124 targets observed
- 4 sources not detected
- 8 only at single band
- 112 sources (90%) detected at S/X dual band
- 26 sources overlapped with VCS-II
- 9 sources observed by other IVS sessions
- 77 sources are newly detected within the IVS. Among them, 42 are from VEPS-1 catalog.

Astrometry of radio stars HD132742





Beam FWHM: 1.59 x 0.519 (mas) at 73.2°

Astrometry of radio stars

- The position derived from phase referencing technique is consistent with that from geodetic solution.
- The positions of radio star and stations used for the data correlation have large offsets.
- We observed the target again in AOV016, but unfortunately Urumqi and Kashima34 have no good data.

High sensitivity astrometry with VLBA

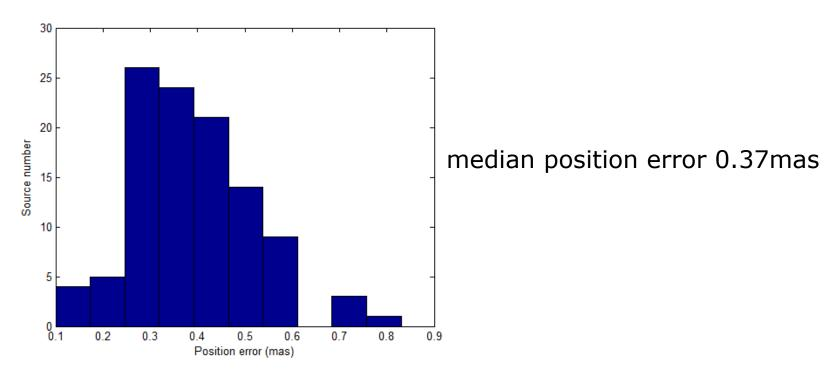
Target sources

- 111 ecliptic plane sources with correlated Xband flux densities [30, 60] mJy and large position uncertainties
- 36 ecliptic sources were newly detected from the VEPS-1 (VLBI Ecliptic Plane Survey) coarse search observations

Observations

- 2Gbps at S/X band
- Four 8-hour blocks

Source position estimates



Histogram of position errors of 107 target sources derived from the VLBA observations.

Sample VLBA images of ecliptic plane sources

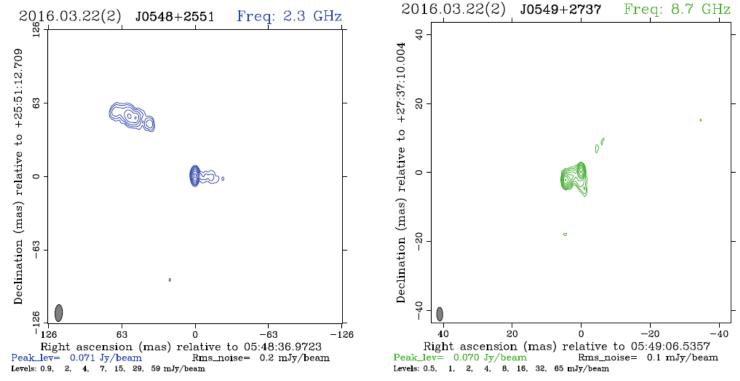
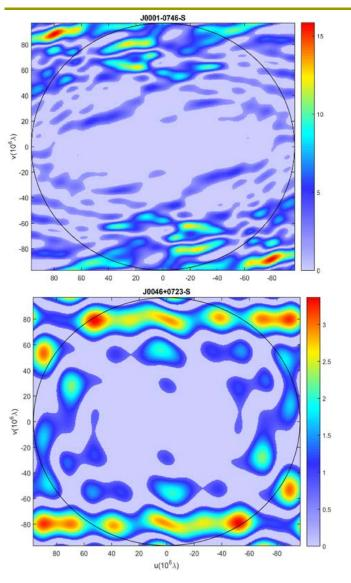
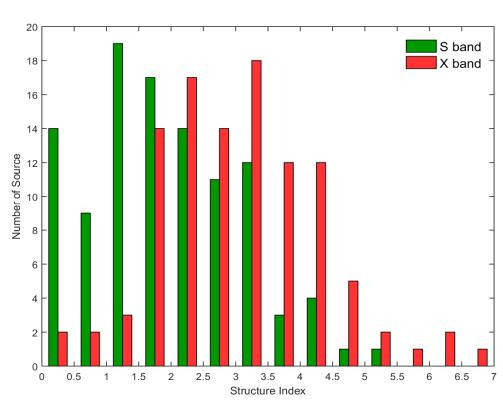


Figure 2. Left: the image of J0548+2551 at S-band. There is a counter-jet and some extended emission far away from the central core. Right: the image of J0549 +2737 at X-band. This CSO (Compact Symmetric Object) has a significant structure effect. The lowest counter was set at three times the root mean square (rms) noise of the residual image.

Shu et al. 2017, ApJS

Calculation of structure index for target sources



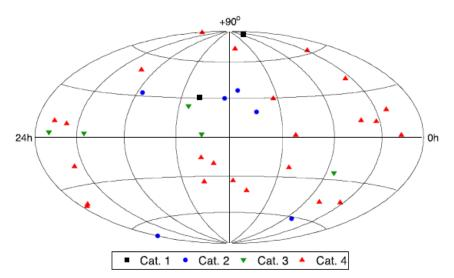


Histogram of structure index of target sources.

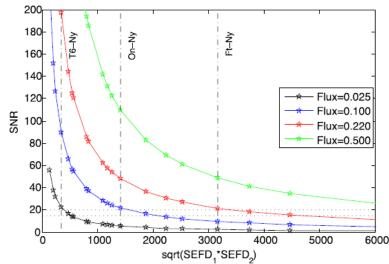
Left: examples of source structure correction maps $_{11/15}^{11/15}$

Tianma65 for Radio-optical reference frame connection

- Tianma65 has been observing 37 GAIA transfer sources in some IVS-RD sessions since 2014
- □ The goal is to improving the position uncertainties to better than 200 µas for both R.A. and decl.



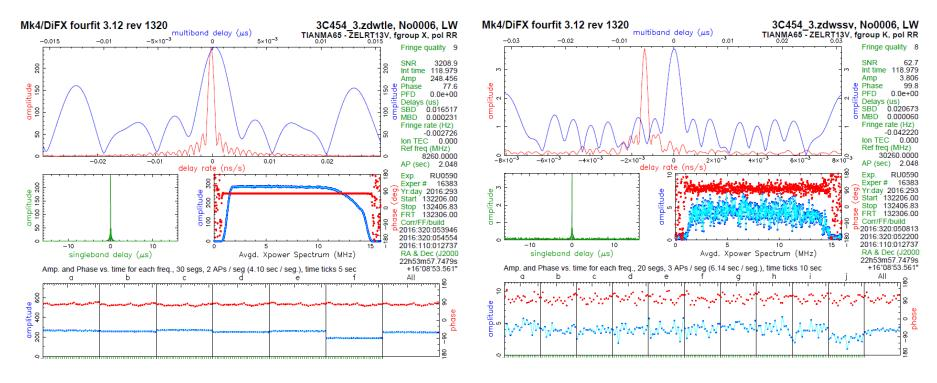
37 GAIA transfer sources



Baseline SNR vs. SFED

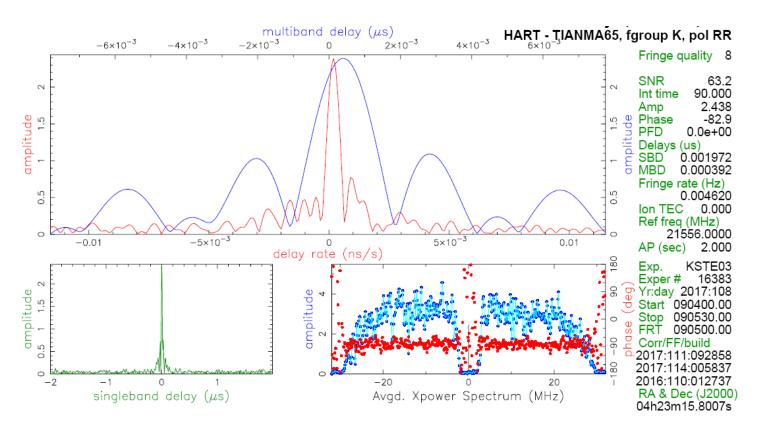
Le bail et al. AJ, 2016

Tianma65 fringes at X/Ka



6X+10Ka channels in geo mode at 1Gbps on 2016 October 19

Tianma65 fringes at K-band



2Gbps K-band fringe test on 2017 April 18

Some ideas

- In addition to regular geodesy, we plan to continue astrometric work with the AOV, and explore its imaging capability.
- With inclusion of Kunming, Tianma65 and Kashima34, the AOV can observe many weak sources in the ecliptic plane, and middle south hemisphere (> -50deg) which are invisible with the VLBA.
- Tianma65 has been operational at K, Q, or X/Ka band. It can contribute to high frequency geodesy and astrometry.